Sleek compact design for portable exam environments



Tilt-and-swivel monitor for optimal viewing during procedures



Customizable control panel to personalize your user interface



Dual touch screens streamline exam workflow



## A Clear Vision

#### Ultrasound reimagined for ease of use in point-of-care applications

Born of a vision to deliver meaningful design innovations that benefit the user, the Acclarix AX8 features a host of design breakthroughs that make day-to-day operation in point-of-care environments easy, fast and intuitive. The result is an elegant simplicity where form and function meet at the tips of your fingers.

- Unparalleled image quality with one-key optimization
- Application-specific exam and imaging presets
- Unique gesture-control user interface
- Tilt-and-swivel, HD, anti-glare monitor
- Completely sealed control panel to aid in maintaining infection control
- Needle visualization technology improves needle identification

### Transducers





#### Global Headquarters:

Edan Instruments, Inc. | 15 Jinhui Road, Pingshan District, Shenzhen 518122 P.R. China | +86.755.26898326 | www.edan.com | info@edan.com U.S. and Canada inquiries:

EDAN Diagnostics, Inc. | 9918 Via Pasar, San Diego, CA 92126 +1.858.750.3066 | www.edandiagnostics.com | edan-info@edandiagnostics.com

© Edan Instruments, Inc. All rights reserved. Features and specifications are subject to change without prior notice. No reproduction, copy or transmission may be made without written permission. Not all products or features are available in all countries, contact Edan for local availability.



## Point-of-Care Ultrasound in a Whole New Light.







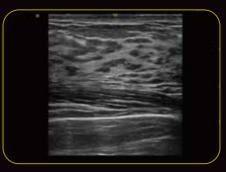
# It's a Tour de Force for Point-of-Care Ultrasound

### Redefining innovation through value and performance

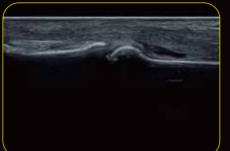
It's the dawning of a new day in the world of point-of-care ultrasound—and it turns out you really can have it all. The remarkable Acclarix<sup>™</sup> AX8 Compact Ultrasound System delivers a powerhouse combination of features to meet the demands of point-of-care imaging. The Acclarix AX8 has been designed from the ground up with a relentless focus on delivering unexpected levels of innovation and performance at a price point that is equally surprising.

- Definitive Imaging
- Distinctive Design
- Intelligent Workflow
- Intrinsic Quality





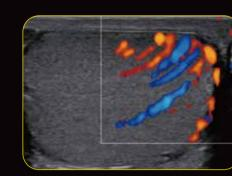
L17-7HQ Breast



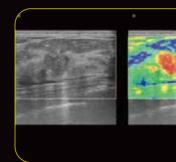
L17-7HQ Sup MSK



L17-7HQ Supraclac BP



L17-7HQ CDI testis



L12-5Q Elastography

## Stunning Clarity

### Definitive imaging

Sleek design and user-friendly features are just part of the story. The Acclarix AX8 is designed to deliver amazing clarity and stunning image quality quickly—eliminating the need to tweak imaging controls.

- High fidelity, high-channel count architecture results in superb detail resolution, particularly at depth
- Tissue Adaptive Imaging (TAI) continuously and automatically optimizes imaging allowing more focus on the patient
- In B-mode, TAI fine tunes multiple parameters to provide the best possible image quality
- In Doppler, TAI automatically adjusts for flow state providing improved continuity, border detection and fill-in



### The Virtue of Value

How can Edan deliver so much innovation AND so much value? By capitalizing on the experience and expertise of a truly global enterprise. Acclarix technology is the result of Silicon Valley innovation and engineering excellence combined with Chinese design and manufacturing proficiency. The Acclarix AX8 delivers unmatched value and performance across a broad range of applications.

- Musculoskeletal
- Anesthesia
- Emergency Medicine
- Critical Care
- Interventional Radiology
- Pain Management
- Rheumatology
- Surgery