Humanized switchable gel warmer option



Customizable touch screen user panel to personalize your workflow



Five active transducer ports so the transducer you need is always ready to use



Integrated user interface with 180° rotation and electronic height adjustment



A Clear Vision

Ultrasound reimagined

Born of a vision to deliver meaningful design innovations that benefit the user, the Acclarix LX9 features a host of design breakthroughs that make day-to-day operation in general diagnostic environment easy, fast and intuitive.

Transducers





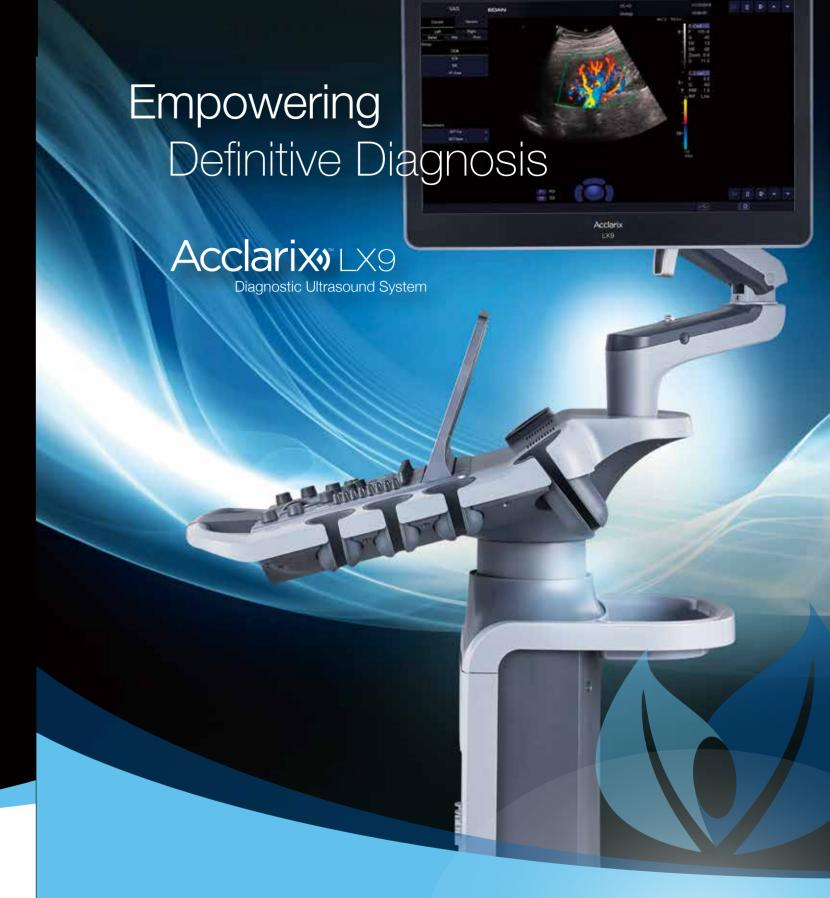
Global Headquarters:

Edan Instruments, Inc. | 15 Jinhui Road, Pingshan District, Shenzhen 518122 P.R. China | +86.755.26898326 | www.edan.com | info@edan.com U.S. and Canada inquiries:

EDAN Diagnostics, Inc. | 9918 Via Pasar, San Diego, CA 92126 +1.858.750.3066 | www.edandiagnostics.com | edan-info@edandiagnostics.com

© Edan Instruments, Inc. All rights reserved. Features and specifications are subject to change without prior notice. No reproduction, copy or transmission may be made without written permission. Not all products or features are available in all countries, contact Edan for local availability.











Fetal Face



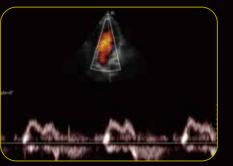
Left Ventricle

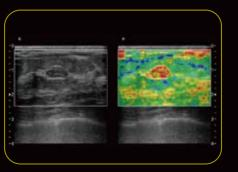


Hepatic Flow



Umbilical Artery & Vein





Elastography Image- Thyroid Cyst

Elegant Fusion of Specialty and Flexibility

When referring to performance, renovation and multiformity - there is one ultrasound system that delivers more. Developed specifically to address the challenges of complex ultrasound environments, the Acclarix™ LX9 Diagnostic Ultrasound System aims to provide precise diagnosis in versatile clinic application with uncompromising image quality, brilliant workflow and user-friendly operation.

- 21.5 inch high resolution LCD medical monitor
- 14 inch sensitive touch screen releasing efficient operation at fingertip
- Integrated user interface with 180° rotation and electronic height adjustment
- Extra-long continuous scanning time owing to two built-in batteries

Stunning Clarity

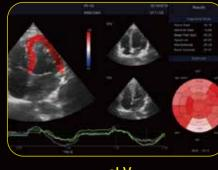
Definitive image quality

As the most high-end level system from Edan, Acclarix LX9 offering stunning image quality and reliable functional workflow to satisfy GI doctors' need on daily scanning and diagnosis, which can be installed in any departments you want for sonography.

- High fidelity, high-channel count architecture results in superb detail resolution, particularly at depth
- Tissue Adaptive Imaging (TAI) continuously and automatically optimizes imaging allowing more focus
- In B-mode, TAI fine tunes multiple parameters to provide the best possible image quality
- In Doppler, TAI automatically adjusts for flow state providing improved continuity, border detection and fill-in



eLV Auto EF



eLV Auto SG & Strain

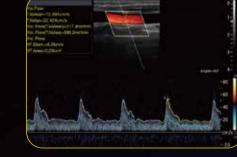


Auto BPD



Auto FL





Automatic Tools for Stronger Capabilities

Acclarix technology is the result of Silicon Valley innovation and engineering excellence combined with Chinese design and manufacturering proficiency. The Acclarix LX9 features advanced artificial intelligent technologies, integrated with mighty hardware platform, delivers unexpected value and performance across a broad range of applications:

- Abdomen OB/GYN
- Difficult-to-Image
- Cardiac Screening
- Vascular Breast
- MSK
- Small Parts

 - Nerve